jazzahead! Showcase Application

Precondition for a showcase application is that the band/artist is proposed by a registered (co-)exhibitor or a professional participant (all days) of jazzahead! 2025. Bands/artists can also register themselves.

As registered (co-)exhibitor or professional participant (all days) please click the link to the showcase module that you want to apply for. The respective links can be found in your <u>participant portal</u> in the section "Submission".

In order to apply, make sure you are available for all jazzahead! days (24 - 26 April) and have no other commitments as the program is spread over all three days and nights.

For the 2025 edition, like the year before, a screening of all showcase applications will be carried out by jazzahead!. The selection is based on a general checklist that has been included into the application form. All bands, who are not passing in the first screening, will be informed directly after this initial process. All other bands will be presented to the jury teams and the process will take its course as in previous years.

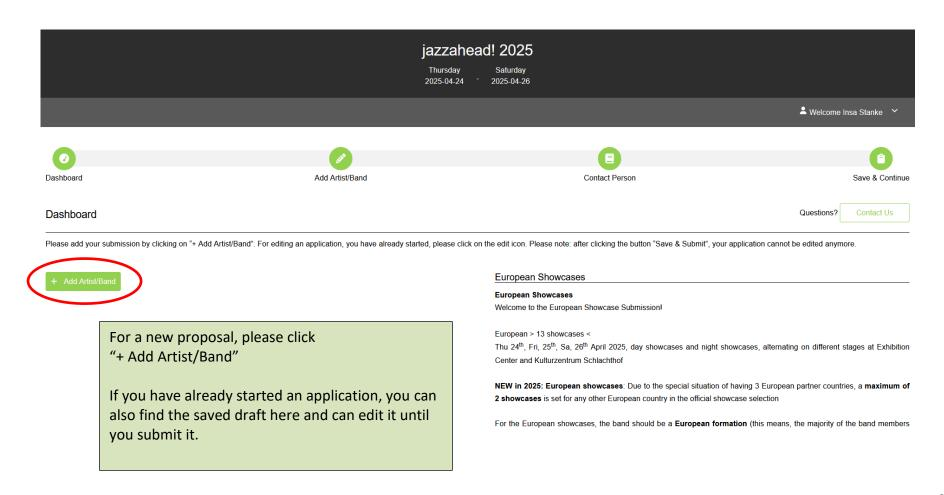
What do you need?

Fill out the application form with general information/contact data and upload all required material. You will need:

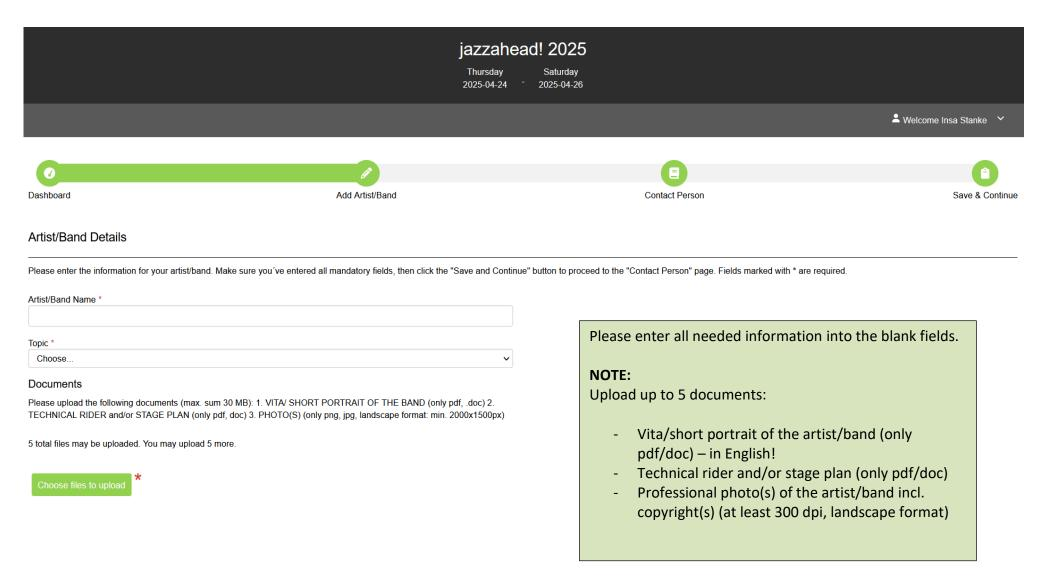
- Vita/short portrait of the artist/band (only pdf/doc) in English!
- Technical rider and/or stage plan (only pdf/doc)
- Professional photo(s) of the artist/band incl. copyright(s) (at least 300 dpi, landscape format)
- Relevant video/audio material of the performing line-up in form of links to Youtube, Soundcloud, Vimeo, etc. (at least 1, max. 3)

Please check to see if all the data entered is correct. Applications are saved and can be edited further. But you can only edit the application until you press the "Save and Submit" button on the last page of the application form.

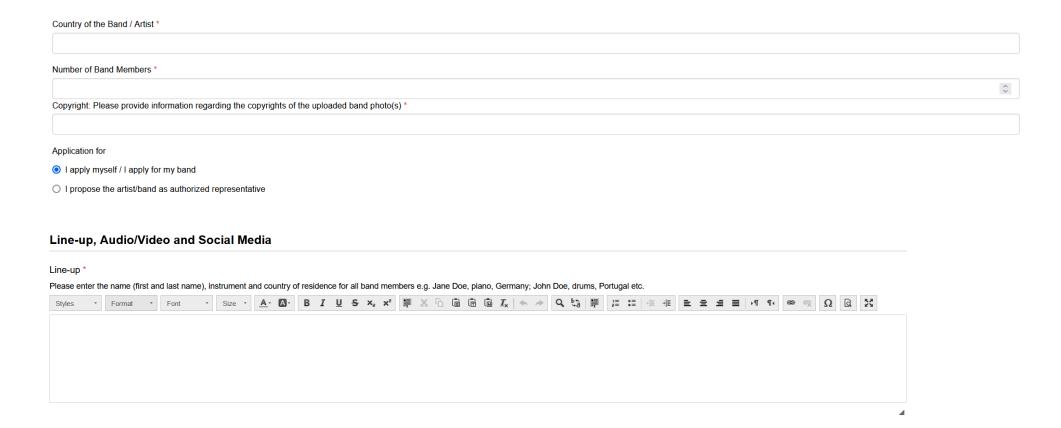
1) Your - DASHBOARD - of the showcase application



2) ADD ARTIST/BAND – your application form



Checklist for your showcase application (Max. 255 characters per writable field)	
1. Are you able to tour internationally?*	
	~
1.1. Have you already applied for financial support to realize the travel and stay at jazzaheadl?*	
	~
2. Do you have potential touring possibilities in Europe before/after jazzaheadl?*	
	~
2.1 Would you be available for potential touring dates in Europe before/after jazzaheadl?*	
	~
3. Are you applying with an existing band/profiled project with a permanent line-up?*	
	~
4. Are you able to present high quality music that features improvisational elements?*	
	~
5. Since when does your project/program exist (not the band itself, ONLY the project)*	
	~
5.1 Have you recorded your music yet and when was/will this recording be released? *	
6. Where did you perform with the project you are applying with in the last 12 months? *	
7. Where are you going to perform in the next 12 months? *	
8. Please enter recommendations / quotes about your project from known musicians, media or similar: *	
9. Did you already perform a showcase with the identical line-up at jazzahead! 2023 or 2024?*	
	~



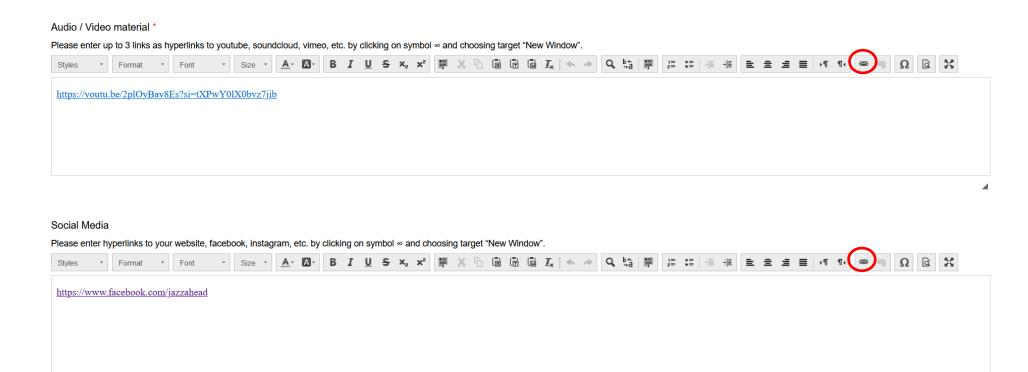
Please enter all needed information.

Line-up:

Please enter name, instrument and country of residence of all band members

NOTE for entering links:

You need to enter minimum 1 and a $\frac{\text{maximum}}{\text{max}}$ of 3 video/ audio links by clicking on the sign ∞ , enter the link and then choosing target "New Window".

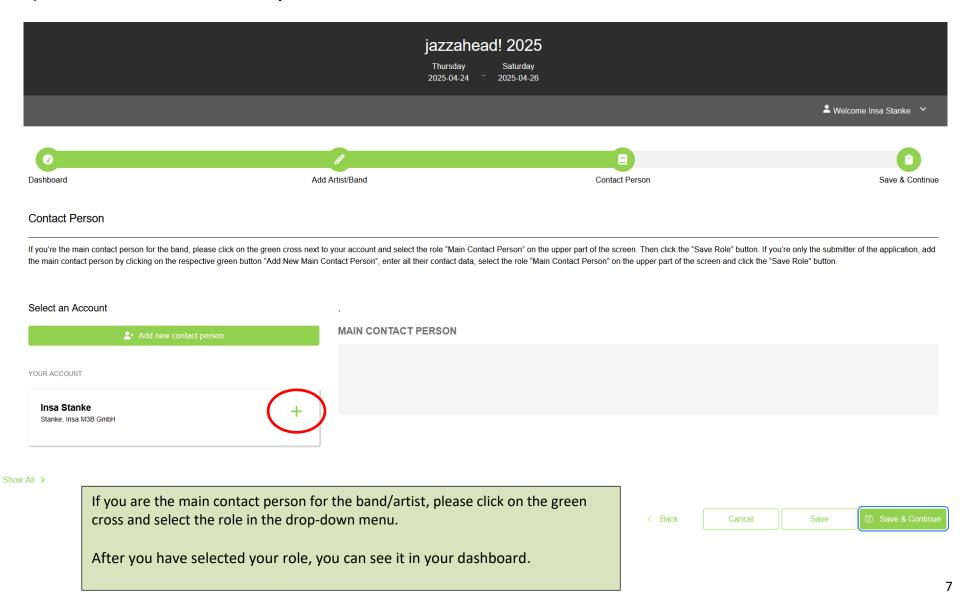


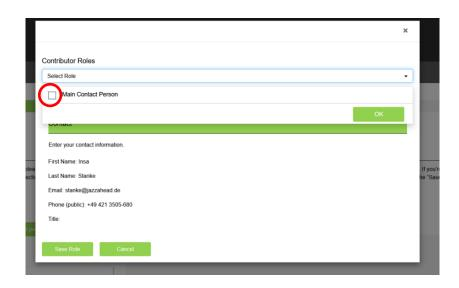
NOTE:

You can always go one page "Back", "Save" your application without continuing, "Save & Continue" or go back to your dashboard by clicking "Cancel"



3) CONTACT PERSON – This a required field



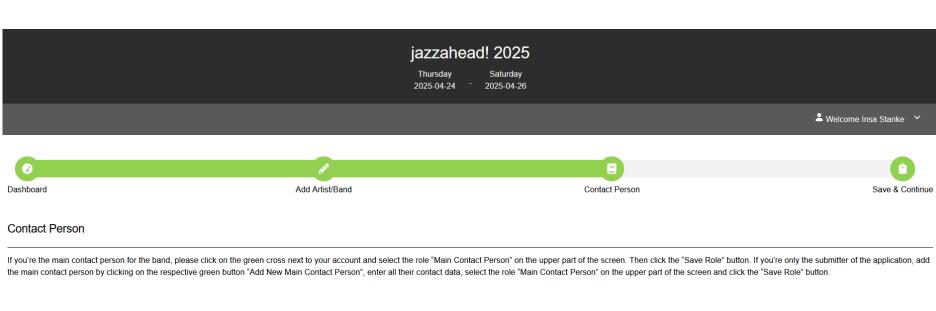


Contact Person

If you're the main contact person for the band, please click on the green cross next to your account and select the role "Main Contact Person" on the upper part of the screen. Then click the "Save Role" button. If you're only the submitter of the application, add the main contact person by clicking on the respective green button "Add New Main Contact Person", enter all their contact data, select the role "Main Contact Person" on the upper part of the screen and click the "Save Role" button.

Select an Account YOUR ACCOUNT Insa Stanke Stanke, Insa M3B GmbH + **Roles: Main Contact Person* **Roles: Main Contact

Show All >



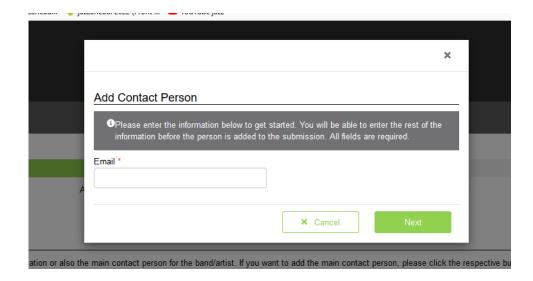


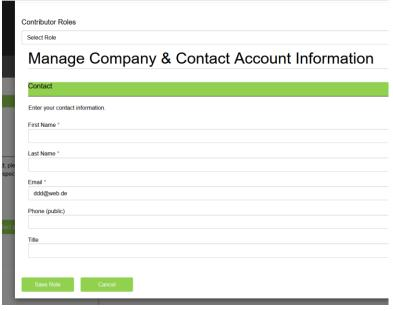
Show All >

If you are only the submitter, please add the main contact person by clicking the respective button in green above your account. Please add the email of this person.

After this, you can enter all other contact information of this person and select the role in the drop-down menu.







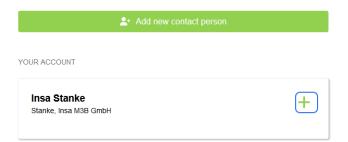
NOTE:

After you have added the contact person, you can see the person and the role in your dashboard.


Contact Person

If you're the main contact person for the band, please click on the green cross next to your account and select the role "Main Contact Person" on the upper part of the screen. Then click the "Save Role" button. If you're only the submitter of the application, add the main contact person by clicking on the respective green button "Add New Main Contact Person", enter all their contact data, select the role "Main Contact Person" on the upper part of the screen and click the "Save Role" button.

Select an Account



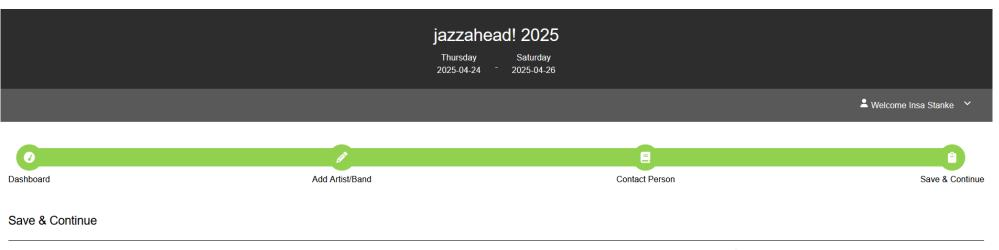
MAIN CONTACT PERSON



Show All >

< Back Cancel Save Save & Continu

4) REVIEW & FINISH



Please review the information for your band. If there is any information that needs to be changed, click the edit icon within the appropriate section. After making the necessary changes, click the "Save" button in order to be able to continue editing the application. Please note: by clicking "Save and Submit" you will finally submit the application and it cannot be edited anymore.

Proposal Details

jazzahead! Triangolo

Горіс

European Showcases

On the last step of your application, you can see all the data you have entered and you can edit the application and/or submit it.

On the bottom of the last page, you will find our preconditions again. Please read them carefully and click the box to accept.

When you click "Save & Submit", the application is submitted. You will also receive a confirmation email.

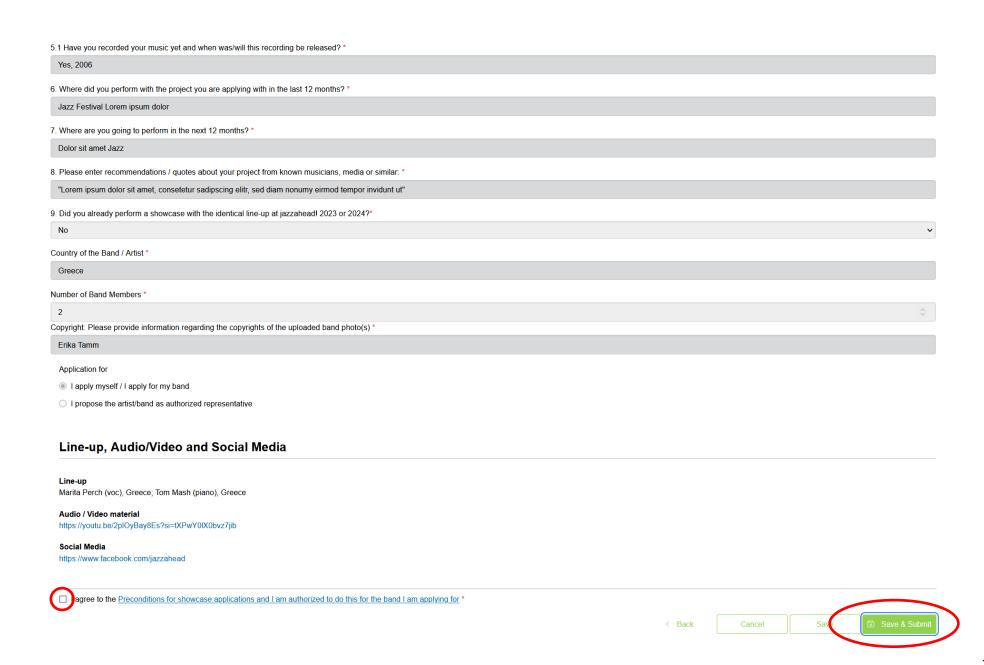


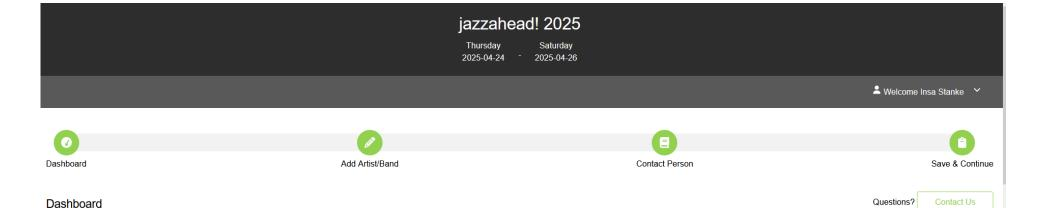
Attachments

TechRider.pdf Tec	23.7 KB
В Bandphoto1.jpg	3.5 MB
InfoText_PRESS.docx	15.3 KB

Checklist for your showcase application (Max. 255 characters per writable field)







Please add your submission by clicking on "+ Add Artist/Band". For editing an application, you have already started, please click on the edit icon. Please note: after clicking the button "Save & Submit", your application cannot be edited anymore.



After your submittal, you can find your application in your dashboard.

You can get to your dashboard by clicking on the link of the application form.

If you have any questions, please contact Insa Stanke directly: stanke@jazzahead.de

European Showcases

European Showcases

Welcome to the European Showcase Submission!

European > 13 showcases <

Thu 24th, Fri, 25th, Sa, 26th April 2025, day showcases and night showcases, alternating on different stages at Exhibition Center and Kulturzentrum Schlachthof

NEW in 2025: European showcases: Due to the special situation of having 3 European partner countries, a **maximum of 2 showcases** is set for any other European country in the official showcase selection